## Honeywell



# **WLS Series**

# Limitless<sup>™</sup> Single Switch Adapter

### DESCRIPTION

Honeywell's Limitless<sup>™</sup> product line uses the latest commercial off-the-shelf wireless technology and is now expanding the WLS Series to convert almost any electromechanical switch with low-energy contacts (i.e., gold) into a wireless switch. A user-supplied electromechanical switch is simply wired to the WLS Series Single Switch Adapter via the internal or external connections to then become a wireless-enabled switch for use with the Limitless<sup>™</sup> WPMM or WDRR Series of monitors/receivers. The Limitless<sup>™</sup> Single Switch Adapter can be used in a variety of industrial wireless limit switch applications such as reed, contact, pressure, door actuator, etc.

### FEATURES

#### Wireless Design

- Radio (license-free and global): WPAN 802.15.4, 2.4 GHz, point-to-point
- FCC 15, IC, ACMA, ETSI, COFETEL, WPC & IDA
- Up to 305 m [1000 ft] line-of-sight communication range when used with a Limitless<sup>™</sup> WPMM Series wireless monitor or WDRR Series receiver module (sold separately)
- Reliable, flexible, and secure wireless transmission
- Standard replaceable battery with ultra-low power consumption
- Direct or remote mount antenna options

### **Mechanical Design**

- IP67; NEMA 1, 4, 12, 13
- 4 PIN M12 micro-change receptacle, cable grip with internal connector wiring options
- Internal battery power
- Body phosphate treated and epoxy finished with a 30 % glass-filled PBT plastic head

The Limitless<sup>™</sup> Series is especially beneficial for remote monitoring applications where wiring or wire maintenance is not physically possible or economically feasible. Combining this greater flexibility with proven harsh-duty packaging can result in increased efficiencies and improved safety for machines, equipment, OEMs, and operators.

### BENEFITS

- Allows almost any type of electromechanical switch with low-energy contacts (i.e., gold) to become "wireless"
- Enables presence/absence detection in remote parts of application/machinery, where wiring is an issue or not feasible
- Ability to reconfigure multiple switches, which easily allows for adding, subtracting or relocating of the Limitless<sup>™</sup> WLS Single Switch Adapters
- Reduced installation/maintenance costs with no wires, conduit, strain relief, clips, connectors, connection boxes, etc.
- Eliminates issues with wire connection integrity on moving equipment
- Consumes ultra-low power to prolong battery life

### POTENTIAL APPLICATIONS

- Agricultural equipment
- Construction equipment
- Door actuation (up/down) switch
- Industrial machines
- Lifts
- Machine tools
- Packaging machinery
- Wireless warehouse operations
- Wireless electromechanical switch applications (i.e., pressure switch, reed switch, basic switch and/or limit switch)

### Limitless<sup>™</sup> WLS Series

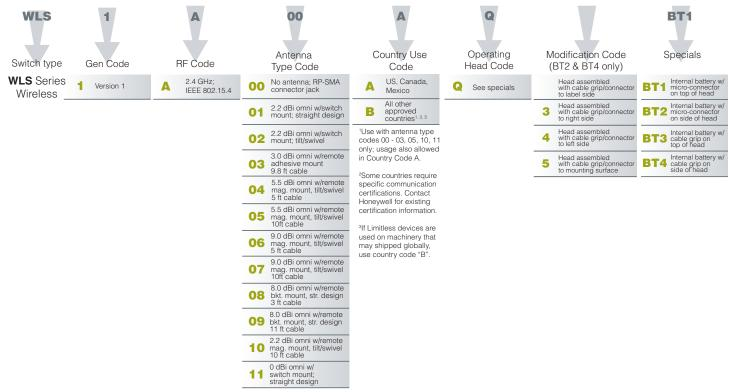
### **PERFORMANCE SPECIFICATIONS**

Characteristic	Measure			
Series name	WLS Series			
Product type	Limitless™ Single Switch Adapter			
Availability	Global, license-free bands			
Housing material	Zinc body is phosphate treated and epoxy filled; 30 % glass-filled PBT plastic head			
Housing type	WLS			
Radio	WPAN 802.15.4; 2.4 GHz			
Communication Agency Approvals/ Certificates*	<ul> <li>FCC 15.247: United Sates of America</li> <li>IC RSS 210: Canada</li> <li>COFETEL: Mexico</li> <li>ETSI, CE mark: European countries</li> <li>ACMA, C-TICK: Australia</li> <li>IDA: Singapore</li> <li>WPC: India</li> </ul>			
Antenna type	RP-SMA jack for direct or remote mount antenna options; omni directional standard			
Signal range	Nominal 305 m [1000 ft] clear line of sight between Limitless <sup>™</sup> switch and monitor/receiver when using 2.2 dBi integral antennas			
Internal power option (battery)	3.6 Vdc Lithium Thionyl Chloride; 2/3 AA size (Est. life >1yr) Manufactured by Uniwell, part number DEV-10-0009 or Green Energy, part number ER14335M			
Sealing	IP67, NEMA 1, 4, 12, 13			
EMC	Latest applicable standards: EN 300 328, V1.7.1; EN 61326-1 (2006); EN 301 489-1, V1.8.1; EN 301 489-17, V2.1.1			
Shock	IEC 60068-2-27; half sine, 50 g, 6 mS, 3 axis			
Vibration	IEC 60068-2-6; 10-500Hz w/ 0,35 mm peak-to-peak, 58-500 Hz- 10g			
Operating temperature	-40 °C to 85 °C [-40 °F to 185 °F]			
Electromechanical switch	SPDT (Form C) switch with low-energy contacts (i.e., gold) capable of reliably controlling a 3.6 Vdc @ 30 mA electrical load to ensure proper operation			
Electrical connections	<ul> <li>4-pin M12 micro-connector with three-pole, single keyway female receptacle</li> <li>Cable grip with internal screw connector Note: Maximum cable length 3 m [9.84 ft]</li> </ul>			

\* Honeywell is continuing to add new Country Communication Agency Approvals as opportunities and requirements are established.

### Limitless<sup>™</sup> Single Switch Adapter

#### WLS SERIES SINGLE-SWITCH ADAPTER PRODUCT NOMENCLATURE

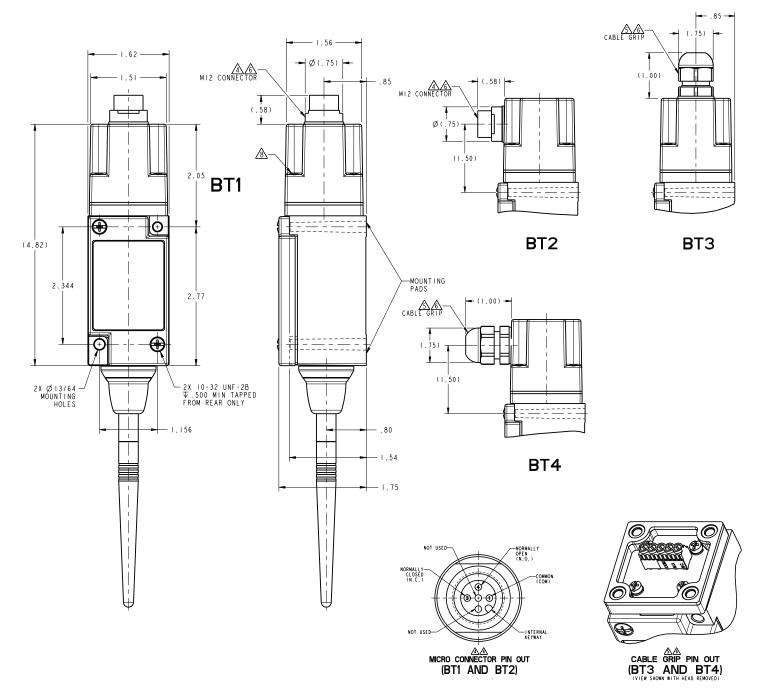


#### STANDARD LISTINGS

Part number	Description			
WLS1A00AQBT1	Limitless™ WLS Series Single Switch Adapter, no antenna, internal battery with M12 micro-connector on to of head for use in US, Canada, and Mexico			
WLS1A00BQBT1	Limitless™ WLS Series Single Switch Adapter, no antenna, internal battery with M12 micro-connector on top of head for use in all other approved countries			
WLS1A02AQBT1	Limitless™ WLS Series Single Switch Adapter, 2.2 dBi tilt/swivel antenna, internal battery with M12 micro- connector on top of head for use in US, Canada, and Mexico			
WLS1A02BQBT1	Limitless™ WLS Series Single Switch Adapter, 2.2 dBi tilt/swivel antenna, internal battery with M12 micro- connector on top of head for use in all other approved countries			
WLS1A11AQBT1	Limitless™ WLS Series Single Switch Adapter, 0 dBi straight antenna, internal battery with M12 micro-con- nector on top of head for use in US, Canada, and Mexico			
WLS1A11BQBT1	Limitless™ WLS Series Single Switch Adapter, 0 dBi straight antenna, internal battery with M12 micro-con- nector on top of head for use in all other approved countries			
WLS1A00AQBT3	Limitless™ WLS Series Single Switch Adapter, no antenna, internal battery with cable grip on top of head for use in US, Canada, and Mexico			
WLS1A00BQBT3	Limitless™ WLS Series Single Switch Adapter, no antenna, internal battery with cable grip on top of head for use in all other approved countries			
WLS1A02AQBT3	Limitless™ WLS Series Single Switch Adapter, 2.2 dBi tilt/swivel antenna, internal battery with cable grip on top of head for use in US, Canada, and Mexico			
WLS1A02BQBT3	Limitless™ WLS Series Single Switch Adapter, 2.2 dBi tilt/swivel antenna, internal battery with cable grip on top of head for use in all other approved countries			
WLS1A11AQBT3	Limitless™ WLS Series Single Switch Adapter, 0 dBi straight antenna, internal battery with cable grip on top of head for use in US, Canada, and Mexico			
WLS1A11BQBT3	Limitless™ WLS Series Single Switch Adapter, 0 dBi straight antenna, internal battery with cable grip on top of head for use in all other approved countries			

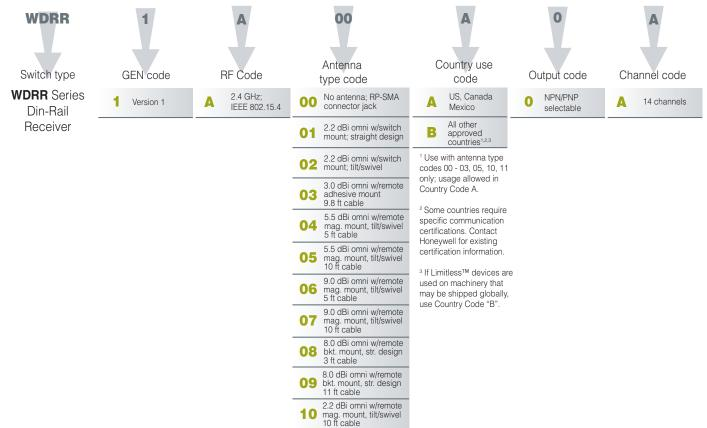
### Limitless<sup>™</sup> WLS Series

### WLS SERIES SINGLE-SWITCH ADAPTER DIMENSIONS



### Limitless<sup>™</sup> Single Switch Adapter

WDRR SERIES RECEIVER PRODUCT NOMENCLATURE (used in conjunction with the Limitless™ WLS switch)



WPMM SERIES MONITOR PRODUCT NOMENCLATURE (used in conjunction with the Limitless™ WLS switch)

<b>WPMM</b>	1		<b>OO</b> Antenna	A Country use
Switch type	Gen Code	RF Code	type code	code
WPMM Series Monitor	1 Version 1	A 2.4 GHz; IEEE 802.15.4	00 No antenna; RP-SMA connector jack	A US, Canada, Mexico
			01 2.2 dBi omni w/switch mount; straight design	B All other approved countries <sup>1,2,3</sup>
			02 2.2 dBi omni w/switch mount; tilt/swivel	<sup>1</sup> Use with antenna type codes 00 - 03, 05, 10, 11 only; usage also allowed
			<b>03</b> 3.0 dBi omni w/remote adhesive mount 9.8 ft cable	in Country Code A.
			5.5 dBi omni w/remote mag. mount, tilt/swivel 5 ft cable	<sup>2</sup> Some countries require specific communication certifications. Contact
			5.5 dBi omni w/remote mag. mount, tilt/swivel 10ft cable	Honeywell for existing certification information. <sup>3</sup> If Limitless devices are
			9.0 dBi omni w/remote mag. mount, tilt/swivel 5 ft cable	used on machinery that may shipped globally, use country code "B".
			9.0 dBi omni w/remote mag. mount, tilt/swivel 10ft cable	use country code B .
			<b>08</b> 8.0 dBi omni w/remote bkt. mount, str. design 3 ft cable	
			8.0 dBi omni w/remote bkt. mount, str. design 11 ft cable	
			10 2.2 dBi omni w/remote mag. mount, tilt/swivel 10 ft cable	



### Limitless<sup>™</sup> Single Switch Adapter

#### ANTENNA CABLE OPTIONS

WCA200RNPRSP-002 Cable Assembly: 2 ft<sup>1</sup> WCA200RNPRSP-010 Cable Assembly: 10 ft<sup>1</sup>



<sup>1</sup> use only with WAN06RNJ antenna and when extra cable is desired

WCA200RNJRSP-002 Cable Assembly: 2 feet length<sup>2</sup> WCA200RNJRSP-005 Cable Assembly: 5 feet length<sup>2</sup> WCA200RNJRSP-010 Cable Assembly: 10 feet length<sup>2</sup> WCA200RNJRSP-015 Cable Assembly: 15 feet length<sup>2</sup> WCA200RNJRSP-020 Cable Assembly: 20 feet length<sup>2</sup>

 $^{\rm 2}$  Use when extra cable length is desired and allows connection from RP-SMA jack to RP-SMA plug

#### **MOUNTING OPTIONS**

Limitless<sup>™</sup> Panel Mount Accessories WAMM100RSP-005 Magnetic Antenna Mount: w/ 5 ft of cable<sup>3</sup> WAMM100RSP-010 Magnetic Antenna Mount: w/ 10 ft of cable<sup>3</sup>



<sup>3</sup> Use only with WAN01RSP, WAN02RSP, WAN04RSP, WAN05RSP, or WAN08RSP antennas

### Limitless<sup>™</sup> WLS Series

Warranty. Honeywell warrants goods of its manufacture as being free of defective materials and faulty workmanship. Honeywell's standard product warranty applies unless agreed to otherwise by Honeywell in writing; please refer to your order acknowledgement or consult your local sales office for specific warranty details. If warranted goods are returned to Honeywell during the period of coverage, Honeywell will repair or replace, at its option, without charge those items it finds defective. The foregoing is buyer's sole remedy and is in lieu of all warranties, expressed or implied, including those of merchantability and fitness for a particular purpose. In no event shall Honeywell be liable for consequential, special, or indirect damages.

While we provide application assistance personally, through our literature and the Honeywell web site, it is up to the customer to determine the suitability of the product in the application.

Specifications may change without notice. The information we supply is believed to be accurate and reliable as of this printing. However, we assume no responsibility for its use.

#### Find out more

Honeywell serves its customers through a worldwide network of sales offices, representatives and distributors. For application assistance, current specifications, pricing or name of the nearest Authorized Distributor, contact your local sales office. To learn more about Honeywell's sensing and control products, call **+1-815-235-6847/ 1-800-537-6945**, visit **honeywell.com/limitless,** or e-mail inquiries to **info.sc@honeywell.com** 

Sensing and Control Honeywell 1985 Douglas Drive North Golden Valley, MN 55422 USA **honeywell.com** 

### 

### MISUSE OF DOCUMENTATION

- The information presented in this datasheet is for reference only. DO NOT USE this document as product installation information.
- Complete installation, operation and maintenance information is provided in the instructions supplied with each product.

Failure to comply with these instructions could result in death or serious injury.

### WARNING PERSONAL INJURY

DO NOT USE these products as safety or emergency stop devices or in any other application where failure of the product could result in personal injury.

Failure to comply with these instructions could result in death or serious injury.

### **A** WARNING

Honeywell does not recommend using devices for critical control applications where there is, or may be, a single point of failure or where single points of failure may result in an unsafe condition. It is up to the end-user to weigh the risks and benefits to determine if the products are appropriate for the application based on security, safety and performance. Additionally, it is up to the end-user to ensure that the control strategy results in a safe operating condition if any crucial segment of the control solution fails. Honeywell customers assume full responsibility for learning and meeting the required Declaration of Conformity, Regulations, Guidelines, etc. for each country in their distribution market.



002367-1-EN IL50 GLO December 2012 Copyright © 2012 Honeywell International Inc. All rights reserved.